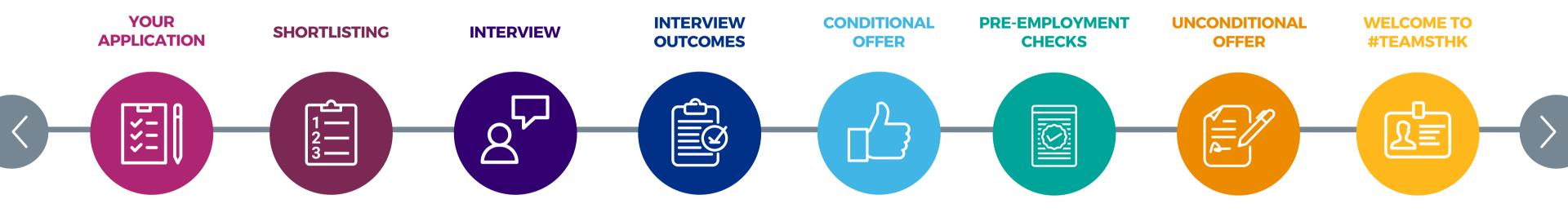
This is an interactive PDF. To navigate, use the arrows at the side of the page or click on each stage to find out more information.

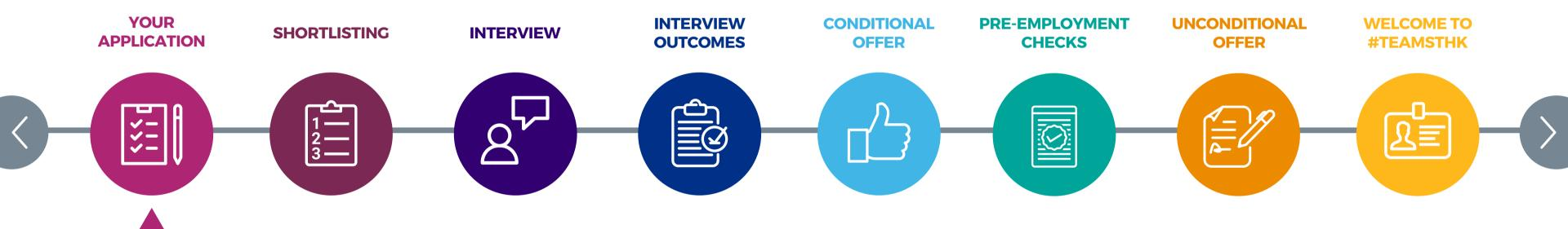
This document has been designed to support you through your recruitment journey with us. The document highlights the key stages within our recruitment process. Throughout your recruitment journey you will receive several emails from the Trac e-recruitment system. All communications are designed to provide guidance on any action required from yourself and what will happen next.





This is an interactive PDF. To navigate, use the arrows at the side of the page or click on each stage to find out more information.

This document has been designed to support you through your recruitment journey with us. The document highlights the key stages within our recruitment process. Throughout your recruitment journey you will receive several emails from the Trac e-recruitment system. All communications are designed to provide guidance on any action required from yourself and what will happen next.



### **YOUR APPLICATION**

To get started submit your application via our website, NHS Jobs, Healthjobs.

When the post is closed, we will shortlist everyone who applied against the advertised criteria.

Your application form is the first stage of any selection process and is the gateway to the next stage of the selection process as it provides us with key information about your skills and abilities and your suitability for the role you are applying for. This information will help us decide whether to progress your application to shortlisting and interview.

Therefore, it is important to take your time and complete your application form in as much detail as possible.

### **OUR APPLICATION TIPS**

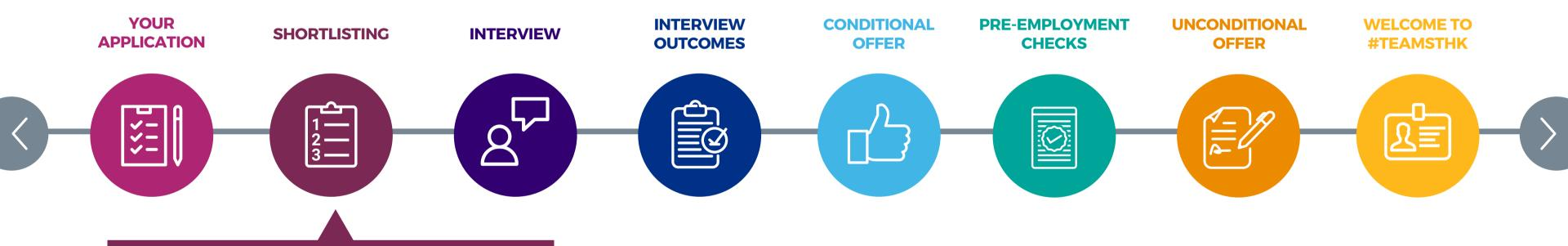
- Make sure you review the person specification when completing the application form, you should adapt t contents of your application to the person specificati job you are applying for, ensuring all information is a and honest.
- The supporting information section is an important element to your application form, this is your chance to tell us about yourself, and for you to display your skills and knowledge for the role you are applying for and why we should consider you.
- Never submit the same application form twice. Always adapt it to show how you meet the person specification of the post you are applying for.
- Please don't leave your application until the last moment. Sometimes, if there are a high number of applications for a particular post, we will close the advert before the official deadline of applications.



| he         |  |
|------------|--|
| ion of the |  |
| ccurate    |  |

This is an interactive PDF. To navigate, use the arrows at the side of the page or click on each stage to find out more information.

This document has been designed to support you through your recruitment journey with us. The document highlights the key stages within our recruitment process. Throughout your recruitment journey you will receive several emails from the Trac e-recruitment system. All communications are designed to provide guidance on any action required from yourself and what will happen next.



### **MAKING THE SHORTLIST**

If your skills, knowledge and experience match those we're looking for (as indicated in the person specification), you will be shortlisted and invited to participate in the next stage of the selection process (usually an interview).

When shortlisting candidates, we use the person specification to check for relevant skills, abilities and experience required for the role. Any applicants who meet the criteria on the person specification will be the ones that are shortlisted for interview so please make sure you evidence as much of the person specification as possible.

In order to demonstrate that you meet the criteria of the role, please evidence the qualifications, knowledge, skills and experience as stated within the person specification and provide clear examples within the supporting information section.



This is an interactive PDF. To navigate, use the arrows at the side of the page or click on each stage to find out more information.

This document has been designed to support you through your recruitment journey with us. The document highlights the key stages within our recruitment process. Throughout your recruitment journey you will receive several emails from the Trac e-recruitment system. All communications are designed to provide guidance on any action required from yourself and what will happen next.



### VIRTUAL INTERVIEW

(face-to-face) interview.

If the interviews are being held virtually, you will be provided with instructions on how to access the video platform (Virtual interview is typically conducted on Microsoft Teams).



a psychometric test or take part in an assessment day.

These help us assess your suitability for the role and any assessments you undertake will always be relevant to the job you have applied for.

This is an interactive PDF. To navigate, use the arrows at the side of the page or click on each stage to find out more information.

This document has been designed to support you through your recruitment journey with us. The document highlights the key stages within our recruitment process. Throughout your recruitment journey you will receive several emails from the Trac e-recruitment system. All communications are designed to provide guidance on any action required from yourself and what will happen next.



### **INTERVIEW OUTCOMES**

If you're successful you will receive a phone call from the recruiting manager to offer you the job.

If you're unsuccessful, we'll email you to let you know. The email will also include details of the recruiting manager so you can get in touch with them should you require feedback.



This is an interactive PDF. To navigate, use the arrows at the side of the page or click on each stage to find out more information.

This document has been designed to support you through your recruitment journey with us. The document highlights the key stages within our recruitment process. Throughout your recruitment journey you will receive several emails from the Trac e-recruitment system. All communications are designed to provide guidance on any action required from yourself and what will happen next.



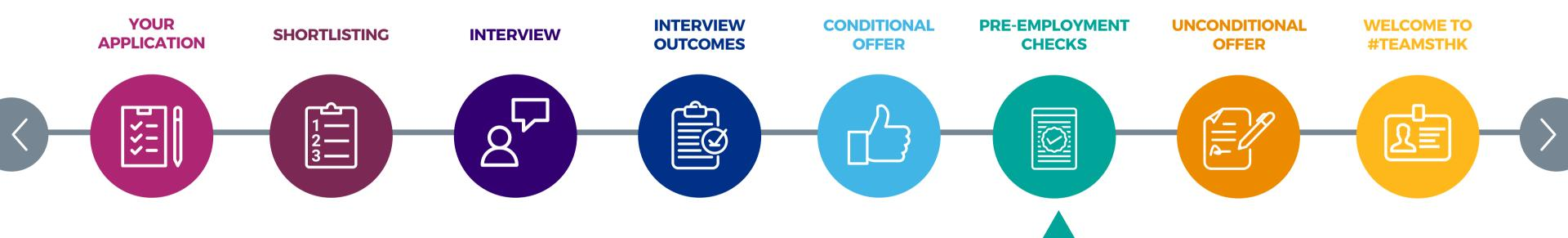
explain the next steps of the recruitment process.

Your conditional employment offer is subject to NHS **Employment Checks Standards.** 



This is an interactive PDF. To navigate, use the arrows at the side of the page or click on each stage to find out more information.

This document has been designed to support you through your recruitment journey with us. The document highlights the key stages within our recruitment process. Throughout your recruitment journey you will receive several emails from the Trac e-recruitment system. All communications are designed to provide guidance on any action required from yourself and what will happen next.



### **PRE-EMPLOYMENT CHECKS**

In your conditional job offer email you will be invited for an identity check, the email you have received will outline the documents you need to provide on the day.

We will initiate pre-employment checks during this stage, should we require any documents or supporting information we will be in touch directly.

 Identification - We will require three forms of ID, including proof of your right to work in the UK. We will advise the required ID documents, but these are generally one photo ID, two proofs of address (or vice versa) e.g. passport or two household bills. For your right to work we will need your UK/EU passport, UK birth certificate or Biometric Residence Permit.

- taken into account).
- council registers.
- including your recent employer.
- on the role you have applied for.



• Convictions - If applicable to the post, we will initiate a Disclosure and Barring Service (DBS) check or use the update service where applicable.

• Qualifications - If applicable to the post, we will ask for copies of your original qualification certification (and/or equivalent experience will be

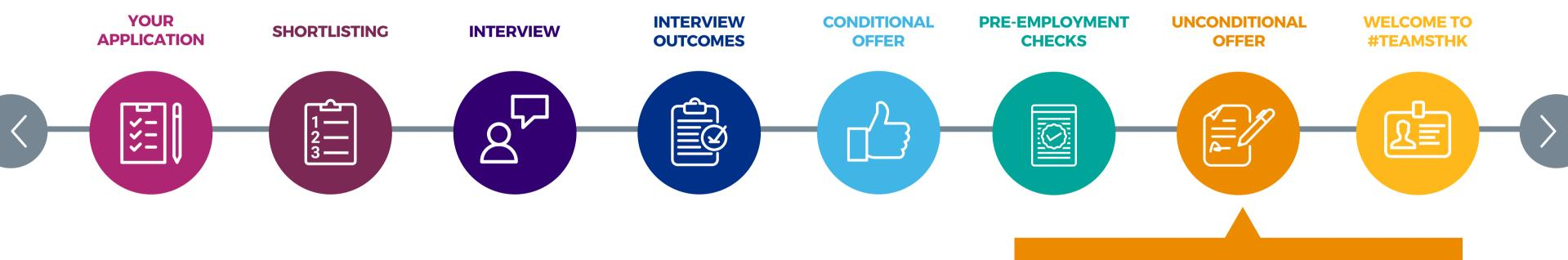
• **Professional Registration** - If applicable to the post, we will check any

• References - We will request references covering <u>3 years</u> work history,

 Occupational Health - We will initiate an occupational health check. You will be asked to complete an occupational health questionnaire and will be reviewed by our Occupational Health Team. They will either clear you fit to work or to book an appointment with them. This will be dependent

This is an interactive PDF. To navigate, use the arrows at the side of the page or click on each stage to find out more information.

This document has been designed to support you through your recruitment journey with us. The document highlights the key stages within our recruitment process. Throughout your recruitment journey you will receive several emails from the Trac e-recruitment system. All communications are designed to provide guidance on any action required from yourself and what will happen next.





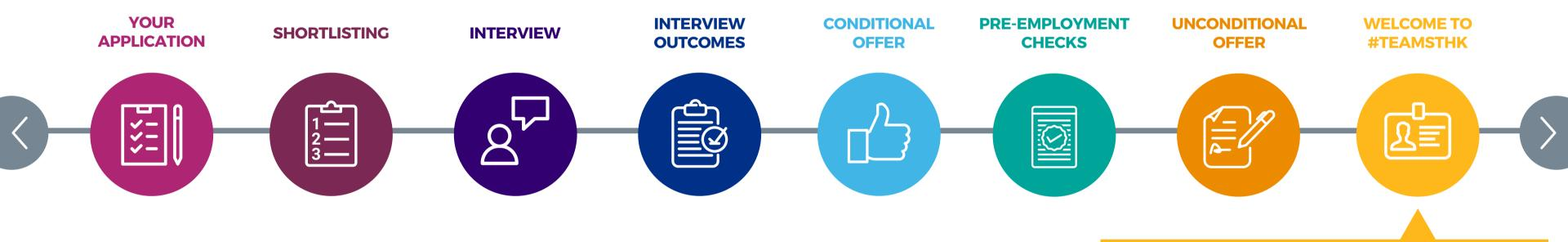
### YOUR UNCONDITIONAL JOB OFFER

Once your pre-employment screening is completed and your checks have all been verified and cleared, we'll arrange a start date and then book you onto our Welcome Event.

Congratulations! You're now officially part of Team STHK.

This is an interactive PDF. To navigate, use the arrows at the side of the page or click on each stage to find out more information.

This document has been designed to support you through your recruitment journey with us. The document highlights the key stages within our recruitment process. Throughout your recruitment journey you will receive several emails from the Trac e-recruitment system. All communications are designed to provide guidance on any action required from yourself and what will happen next.





### **STARTING WITH TEAM STHK!**

As a warm welcome to Team STHK, you will attend our Welcome Event and Mandatory Training Programme.

You will also complete a local induction in your new department.